

- ☐ Build on a strong brand
- ☐ Identify & own unique selling propositions
- Create, curate and communicate
- Educate & collaborate
- ☐ Inform & evaluate

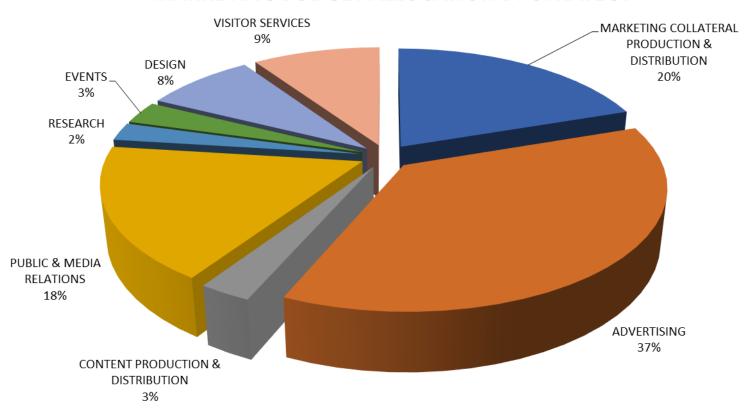
### FINANCIAL

# 2018 FY ORGANISATIONAL BUDGET



### FINANCIAL

2018 FY
MARKETING BUDGET ALLOCATION BY STRATEGY



### SITUATIONAL ANALYSIS

"2018 was the best year ever for international arrivals to Canada with 21.13 million tourists, breaking the 21 million mark for the first time"

### **DISRUPTERS**

- □ BC wildfires
- □ Pipeline dispute
- □ Labour Shortages

"...we will not be coming out to BC for our golf trip this year. Some of our group do not want to spend their money in BC ....."



### 2018 HIGHLIGHTS

- ☐ 9<sup>th</sup> consecutive year of growth
- ☐ 7% increase in total revenues
- ☐ 7% increase in MRDT revenues
- ☐ \$100k Google Search Grant ad
- ☐ 13% increase in ADR
- ☐ Growth in winter spring & fall seasons
- ☐ Average length of stay summer 2.8 nights
- ☐ Average length of stay winter 3.2 nights

### INDUSTRY COLLABORATION

- Destination Development
  - ☐ Highway 1 Field to Kamloops & Sun Peaks
  - Kootenay Rockies Regional
- □ Research
  - ☐ Golden Snowmobile Club Economic Impact study
- □ Regional & Activity Sector Marketing Consortiums
  - Kootenay Dirt
  - □ Kootenay XC
  - □ Sled Kootenay
  - ☐ Fishing BC

### STAKEHOLDER RELATIONS

- Stakeholder programs
  - Co-op marketing opportunities
  - □ Pro-D workshops



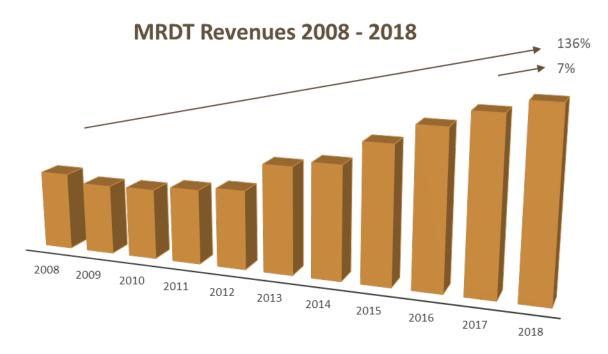
- □ Communications
  - ☐ Monthly news 50% open rate



### LEAD ORGANISATION FOR TOURISM

- □ Representing tourism in Golden
  - ☐ KHCP4 Community Liaison Committee
  - □ CV, Hwy 1 & KR Destination Development projects
- Advocacy
  - STR legislation
  - Labour shortages

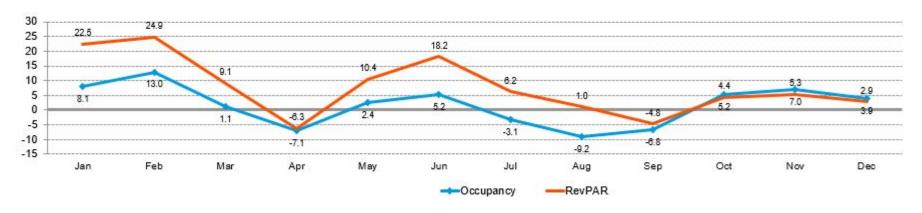
### GROW VISITATION & TOURISM REVENUES



	2008	2009	2010	2011	2012	2013	2014	2015	2016	2017	2018
Series1	\$271,790	\$244,632	\$246,621	\$262,247	\$275,700	\$373,994	\$394,722	\$476,925	\$544,210	\$599,102	\$641,893

### GROW VISITATION & TOURISM REVENUES

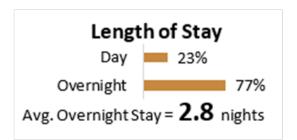
#### Monthly Percent Change - 2018



### INCREASE ECONOMIC BENEFIT



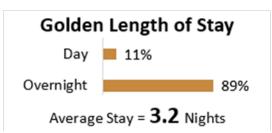
\$596 on average, was spent in Golden by each visitor party



**SUMMER 2017** 




**\$1,481** on average, was spent in Golden by each visitor party



**WINTER 2017** 

This report provides a comprehensive analysis of what people are saying about your destination online. Insights from this data should guide your strategic planning, marketing and destination development to enable you to shape the way people talk about Golden in the future.



destination Think



#### Tourism's Contribution

#### How does tourism contribute?

#### Tourism Sentiment Score™

Tourism Sentiment Score is a measure of a Golden's ability to generate positive word of mouth about its tourism offering. It is an aggregate score that focuses solely on online conversations that reference or affect a potential traveler's perceptions of a destination's tourism offering.



#### Place Sentiment Score

Place Sentiment Score is an aggregate value of all conversations around Golden, whether or not the individual conversations have a direct impact on perceptions of the tourism offering. It captures opinions of all aspects of the destination from politics to real estate.



#### **Key Takeaway:**

The gap between these two scores is representative of the impact your destination's tourism industry is having on the brand of the destination as a whole. Tourism is a substantial driver of a positive overall brand image.

#### Summary

This report provides Golden with a view of how it is perceived and discussed among consumers as a travel destination. Everyone in your destination can influence the levels of positive and negative sentiments about its tourism experiences. Based on our analysis of word of mouth about Golden, we recommend the following actions for your organization.

#### **Core Conversation Drivers**

Volume is a good indicator of overall awareness. The more people are talking about a specific experience, the more awareness that drives. It is important to ensure that your top awareness generators remain competitive and make positive impressions. The top drivers of conversation for Golden are:

- Nature Viewing
- Hiking + Rock Climbing
- Skiing + Snowboarding

#### **Potential Growth Opportunities**

While these tourism assets may not generate the most volume, they are generating a high level of sentiment. Because of this, these categories potentially present potential for future growth. Among Golden's tourism assets, the following stood out as potential growth opportunities.

- Cycling + Biking
- Skiing + Snowboarding
- Weddings

#### **Under Performing Assets**

Not every aspect of your destination needs to be at the top. However, the following assets within Golden fell below the competition for both volume and sentiment.

- Restaurants
- Breweries + Pubs

## EVENTS



### **EVENTS**







### **OVERVIEW BY MARKET (TOP-10)**






### **MEDIA RELATIONS**

# 34 features directly resulting from TG activity







Sunset

5 Reasons Golden, B.C. Is a Summerti... 👔 💿 💟 🍙 😱





#### Experience National Park Wonders Without the Crowds

Golden is situated in the midst of the staggeringly beautiful Yoho National Park. Within a 45minute drive from Golden, you can access some of the parks greatest wonders, from accessible stops like the eye-poppingly blue Emerald Lake and the falls spilling over Natural Bridge, to more involved hikes that the majestic Wapta Falls, for one. The best part? You get the same level of epic scenery as the Alberta parks, but you won't have to fight through four bus crowds to experience all the natural goodles (swe're looking at you, Lake Louise). Want to explore more than just Yoho? Golden is also located an easy day trip's distance from Banff, Jasper, Glacier, Kootenay, and Mount Revelstoke National Parks. That's 6 total parks in splitting distance—in other words, the Jackpot.

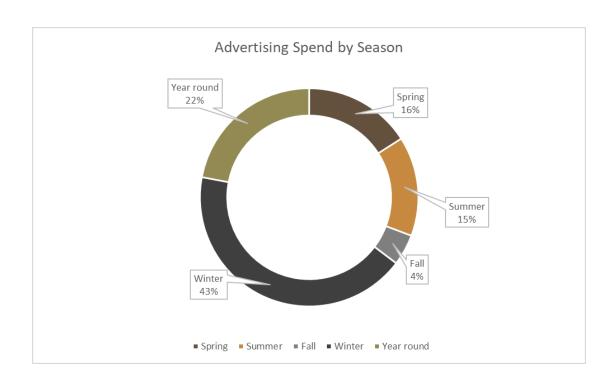
#### Get VIP Whitewater Rafting Treatment

Summer is prime time for whitewater rafting on the Kicking Horse River, which flows right through Golden. You can paddle off from the shore most of the time, or when the river is at the desired level (typically June and July), you can hop a scenic helicopter ride with Glader Rafting Company and get dropped off at the very best embarkation spot: the lower canyon, known for a continuous 4-kilometer stretch of class IV rapids. How's that for VIP treatment that's actually totally within reach?



### TACTICAL MARKETING

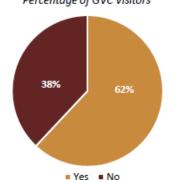
- Multi-channel approach
- Campaigns
  - □ Spring
  - □ Fall
  - Winter
  - ☐ Heart of the Parks
  - ☐ Skiing & boarding
  - Snowmobiling
  - □ Biking
  - □ Hiking
  - ☐ Fishing



### **VISITOR SERVICES**

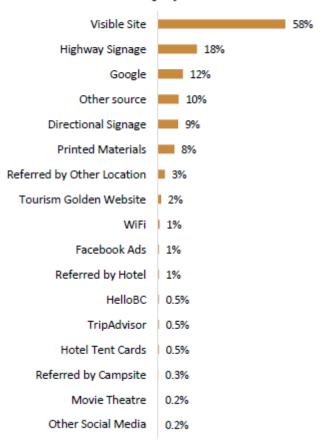


## Speak with a Visitor Information Counsellor Today? Percentage of GVC Visitors

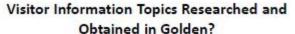


#### How Did You Originally Find Out About Golden Visitor Centre?<sup>1,2</sup>

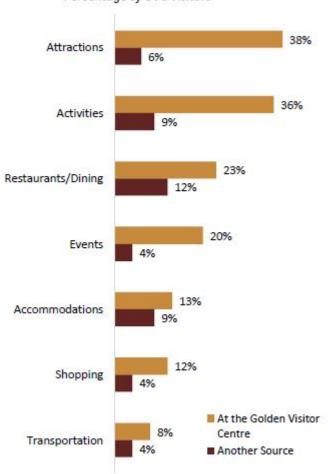
Percentage of GVC Visitors



### **VISITOR SERVICES**

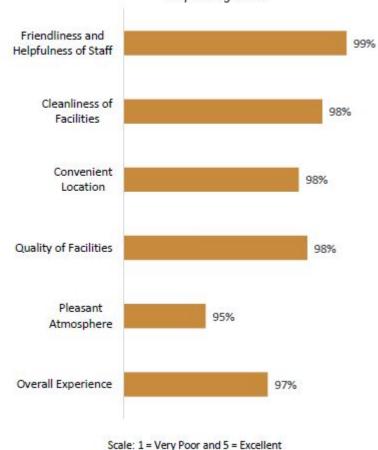


Percentage of GVC Visitors FU



#### **Evaluation of Quality Ratings**

Top Box Results - Percentage of GVC Visitors Responding 4 or 5



### **INCREASE ECONOMIC BENEFIT**

